#### **Industrial PC Platform NY-series Industrial Panel PC**

# NYP

CSM NYP DS F 7 2

#### Works great, looks great.

Our NY industrial Panel PC enables operator and maintenance engineer to operate and interact more effectively with the machine, using powerful, tough and future-proof PC technology for visualization, data-handling, measuring and controlling. Omron engineers used the latest insights in design simplification to cut faults caused by complexity, while optimizing operator efficiency, maximizing uptime and reducing costs.



#### **Features**

- No internal cables in the PC part eliminates faults, maximizes uptime
- Unique simplified thermal design cuts downtime
- Powerful Intel<sup>®</sup> Core<sup>™</sup> technology for optimum performance
- · Industrial CPU's with long availability
- 12.1, 15.4 and 18.5 inch industrial display
- Multi-touch projected capacitive touchscreen
- False touch detection (palm, water)
- Operator can wear gloves \*

\*When using gloves, ensure to use gloves that are functional with this touchscreen.

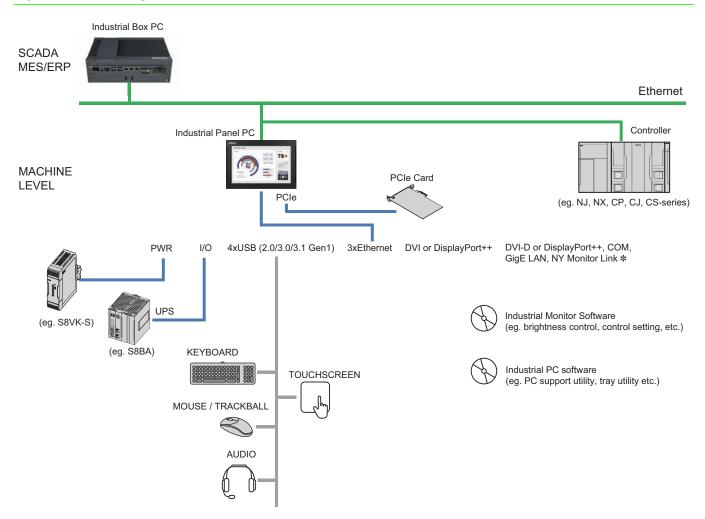
Windows is a registered trademark of Microsoft Corporation in the United States and other countries.

The SD and SDHC logos are trademarks of SD-3C, LLC.

Intel, Celeron and Intel Core are trademarks or registered trademarks of Intel Corporation or its subsidiaries in the United States and other countries. CFAST is a registered trademark of CompactFlash Association.

DisplayPort and VESA are trademarks owned by the Video Electronics Standards Association (VESA®) in the United States and other countries. Other company names and product names in this document are the trademarks or registered trademarks of their respective companies. The product photographs and figures that are used in this document may vary somewhat from the actual products.

### **System Configuration**



\*NY Monitor Link option: Connect monitor up to 100 m via Ethernet cable.

### **Model Number Structure**

The purpose of this model number legend is to provide understanding of the meaning of specifications from the model number. Models are not available for all combinations of code numbers.

NYP													
1	2	3	4	5	6	7	8	9	10	11	12	13	14

Item	Description	Option / Description
1	Series name	NYP: NY- series Industrial Panel PC
2	Processor	27: Intel® Core™ i7-7820EQ 7th generation CPU with fan unit for active cooling 37: Intel® Core™ i7-1185GRE 11th generation CPU with Fan Unit for active cooling 35: Intel® Core™ i5-7300U 7th generation CPU with fanless cooling 55: Intel® Core™ i5-1145GRE 11th generation CPU with Fan Unit for active cooling 65: Intel® Core™ i5-1145GRE 11th generation CPU with fanless cooling 13: Intel® Core™ i3-1115GRE 11th generation CPU with fanless cooling 2C: Intel® Celeron® 3965U 7th generation CPU with fanless cooling 2A: Intel® Atom® x5-E3940 with fanless cooling 3A: Intel® Atom® x6425RE with fanless cooling
3	Main memory	1: 2 GB, non-ECC 2: 4 GB, non-ECC 3: 8 GB, non-ECC 4: 16 GB, non-ECC 5: 32 GB, non-ECC 6: 64 GB, non-ECC C: 8 GB, ECC D: 16 GB, ECC
4	Expansion slots	0: No PCIe slot 1: 1 PCIe slot
5	Operating system	0: No operating system 3: Windows 10 IoT Enterprise 2016 LTSB - 64 bit 4: Windows 10 IoT Enterprise 2019 LTSC - 64bit 5: Windows 10 IoT Enterprise 2021 LTSC - 64 bit F: Windows 10 IoT Enterprise 2019 LTSC - 64 bit + FH software
6	Storage	0: No disk 1: 128 GB, CFast 3DTLC 2: 256 GB, CFast 3DTLC 3: 512 GB, CFast 3DTLC 5: 64 GB, CFast MLC 6: 128 GB, CFast MLC 7: 256 GB, CFast MLC 9: 64 GB, SSD SLC F: 128 GB, SSD 3DTLC G: 256 GB, SSD 3DTLC H: 512 GB, SSD 3DTLC K: 128 GB, SSD MLC L: 256 GB, SSD MLC L: 256 GB, SSD MLC M: 500 GB, SSD MLC P: 1 TB, SSD 3DTLC
7	Optional interface	0: No optional interface 1: RS-232C 2: DVI-D 4: DisplayPort++ 6: NY Monitor Link 9: GigE LAN
8	Display size (diagonal)	12: 12.1 inch model, 1280 x 800 pixels, 24 bit full color 15: 15.4 inch model, 1280 x 800 pixels, 24 bit full color 19: 18.5 inch model, 1,920 x 1,080 pixels, 24 bit full color
9	Display ratio	W: Wide
10	Touchscreen	C: Projected Capacitive Touch type
11	Frame type	1: Panel mounted
12	Material/finish	0: Aluminum, black paint 1: Aluminum, Nickel plating
13	Built-in options	0: None
14	Logo	0: OMRON 2: Customized logo *

<sup>\*</sup> Please consult your OMRON representative for details.

### **Ordering Information**

#### **NY-series Industrial PC Platform**

#### **Recommended models**

The industrial Panel PC has extended configuration possibilities to meet your requirements, below an overview of the most used and recommended models. Selecting one of the models below will bring the benefit of faster delivery times.

In case your preferred model is not listed below, please contact your Omron representative to discuss the possibilities.

			Sp	ecifications				
Product name	Display size	Operating system	CPU type	RAM memory (non-ECC type)	Storage size	Interface option	PCIe-slot	Model
		Windows 10 IoT Enterprise 2016	Intel <sup>®</sup> Core™ i5-7300U	8 GB	256 GB CFast type (MLC)	No	No	NYP35-30370-12WC1000
		LTSB - 64 bit	Intel®Celeron™ 3965U	8 GB	256 GB CFast type (MLC)	No	No	NYP2C-30370-12WC1000
		Windows 10 IoT Enterprise 2019	Intel <sup>®</sup> Core™ i7-7820EQ	8 GB	128 GB CFast type (MLC)	No	No	NYP27-30460-12WC1000
	12.1 Inch	LTSC - 64bit	Intel® Atom® x5-E3940	4 GB	128 GB CFast type (MLC)	No	No	NYP2A-20460-12WC1000
		Windows 10 IoT	Intel <sup>®</sup> Core™ i3-1115GRE	16 GB	256 GB CFast type (MLC)	No	No	NYP13-40520-12WC1000
		Enterprise 2021 LTSC - 64 bit	Intel <sup>®</sup> Atom <sup>®</sup> x6425RE Processor	8 GB	256 GB CFast type (3DTLC)	No	No	NYP3A-30520-12WC1000
		Windows 10 IoT Enterprise 2016	Intel® Core™ i5-7300U	8 GB	256 GB CFast type (MLC)	No	No	NYP35-30370-15WC1000
		LTSB - 64 bit	Intel®Celeron™ 3965U	8 GB	256 GB CFast type (MLC)	No	No	NYP2C-30370-15WC1000
Industrial		Windows 10 IoT Enterprise 2019	Intel® Core™ i7-7820EQ	8 GB	128 GB CFast type (MLC)	No	No	NYP27-30460-15WC1000
Panel PC	15.4 Inch	LTSC - 64bit	Intel® Atom® x5-E3940	4 GB	128 GB CFast type (MLC)	No	No	NYP2A-20460-15WC1000
		Windows 10 IoT Enterprise 2021 LTSC - 64 bit	Intel <sup>®</sup> Core™ i5-1145GRE	16 GB	512 GB CFast type (MLC)	No	No	NYP65-40530-15WC1000
			Intel <sup>®</sup> Atom <sup>®</sup> x6425RE Processor	16 GB	256 GB CFast type (3DTLC)	No	No	NYP3A-40520-15WC1000
		Windows 10 IoT	Intel® Core™ i5-7300U	8 GB	256 GB CFast type (MLC)	No	No	NYP35-30370-19WC1000
		Enterprise 2016 LTSB - 64 bit	Intel <sup>®</sup> Celeron™ 3965U	8 GB	256 GB CFast type (MLC)	No	No	NYP2C-30370-19WC1000
	40.51.1.	Windows 10 IoT	Intel® Core™ i7-7820EQ	8 GB	128 GB CFast type (MLC)	No	No	NYP27-30460-19WC1000
	18.5 Inch *	Enterprise 2019 LTSC - 64bit	Intel® Atom® x5-E3940	4 GB	128 GB CFast type (MLC)	No	No	NYP2A-20460-19WC1000
		Windows 10 IoT	Intel <sup>®</sup> Core™ i5-1145GRE	16 GB	256 GB CFast type (3DTLC)	No	No	NYP65-40520-19WC1000
		Enterprise 2021 LTSC - 64 bit	Intel® Core™ i3-1115GRE	16 GB	256 GB CFast type (3DTLC)	No	No	NYP13-40520-19WC1000

<sup>\* 18.5</sup> inch models also available with Nickel Plating front.

### Accessories

### **Optional Hardware**

Product name	Specifications	Model
	VESA mount	NY000-AB06
	VESA mount	NY000-AB07
	VESA mount	NY000-AB08
Mounting Brackets <b>*1</b>	VESA mount	NY000-AB09
	VESA mount	NY000-AB10
	VESA mount VESA mount handle	NY000-AB11 NY000-AB12
	Card type: SD Card	N1000-AB12
	Capacity: 2 GB Format: FAT16	HMC-SD292
SD Memory Cards	Card type: SDHC Card Capacity: 4 GB Format: FAT32	HMC-SD492
	Card type: SDHC Card Capacity: 16 GB Format: FAT32	HMC-SD1A2
USB Flash Drives	Capacity: 2 GB	FZ-MEM2G
JSB Flash Drives	Capacity: 16 GB	FZ-MEM16G
	Storage type: SSD SLC Capacity: 32 GB	NY000-AS00
	Storage type: SSD SLC (Apacer) Capacity: 64 GB	NY000-AS01
	Storage type: SSD SLC (Hagiwara) Capacity: 64 GB	NY000-AS03
	Storage type: SSD MLC (Innodisk) Capacity: 128 GB	NY000-AS04
	Storage type: SSD MLC Capacity: 500 GB	NY000-AS05
	Storage type: SSD 3DTLC Capacity: 1 TB	NY000-AS07
	Storage type: SSD MLC (Innodisk) Capacity: 256 GB	NY000-AS08
	Storage type: SSD 3DTLC (Acon) Capacity: 128 GB	NY000-AS09
Storage Devices	Storage type: SSD 3DTLC (Acon) Capacity: 256 GB	NY000-AS10
, ,	Storage type: SSD 3DTLC (Acon) Capacity: 512 GB	NY000-AS11
	Storage type: SSD 3DTLC (Acon) Capacity: 1 TB	NY000-AS12
	Storage type: SSD 3DTLC (Acon) Capacity: 2 TB	NY000-AS13
	Storage type: CFast MLC Capacity: 64 GB	NY000-AT00
	Storage type: CFast MLC Capacity: 128 GB	NY000-AT01
	Storage type: CFast MLC Capacity: 256 GB	NY000-AT02
	Storage type: CFast 3DTLC (Acon) Capacity: 128 GB	NY000-AT05
	Storage type: CFast 3DTLC (Acon) Capacity: 256 GB	NY000-AT06
	Storage type: CFast 3DTLC (Acon) Capacity: 512 GB	NY000-AT07
DVI Cables	Cable length: 2 m Supports DVI-D Minimum bend radius: 36 mm	NY000-AC00 2M
	Cable length: 5 m Supports DVI-D Minimum bend radius: 36 mm	NY000-AC00 5M
	Output voltage: 24 VDC     Push-In Plus terminal blocks	S8VK-G□□□24
Power Supply	Output voltage: 24 VDC     EtherNet/IP, Modbus TCP-Compatible	S8VK-X□□□24A-EIP
. отог опррту	Output voltage: 24 VDC     Compact	S8VK-S□□□24
	Output voltage: 24 VDC     Three-phase 200-V Power Supplies	S8VK-WA□□□24

Product name	Specifications	Model
UPS *2	Output voltage during backup operation: 24 VDC ± 5%	S8BA
UPS Communication Cable	Cable length: 2 m Signals for • Signal output (BL, TR, BU, WB) • Remote ON/OFF input • UPS Stop Signal input (BS)	S8BW-C02

Note: Orders for NY000-AS02 are no longer accepted, as of November 30, 2018.

\*1. Select the required type. Industrial Panel PC and Industrial Monitor type only.

NY000-AB06: for NYP35-\[DO] \[DO] -12WC, NYP2C-\[DO] \[DO] -12WC, NYP2A-\[DO] \[DO] -12WC, NYP65-\[DO] \[DO] -12WC,

NYP13-00-12WC, NYP3A-00-12WC

NY000-AB07: for NYP35-00--15WC, NYP2C-00--15WC, NYP2A-00--15WC, NYP65-00--15WC,

NYP13-\(\text{\texictex{\text{\text{\text{\text{\text{\text{\text{\text{\text{\text{\text{\text{\text{\text{

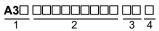
NY000-AB09: for NYP35-\[]1\[ \] -12WC, NYP2C-\[ \] 1\[ \] -12WC, NYP27-\[ \] 0\[ \] -12WC, NYP37-\[ \] 0\[ \] -12WC, NY000-AB09: TOT NYP35--11--12WC, NYP55--00--12WC NYP55--00--12WC NY000-AB10: for NYP35--11--15WC, NYP2C--11--15WC, NYP27--00--15WC, NYP65--11--15WC, NYP13--11--15WC, NYP37--00--15WC, NYP55--00--15WC

NYP55-0000-19WC

NY000-AB12 Handle for AB06 to AB11

\*2. Revision number 09 or later.

The revision number of the UPS can be retrieved from the serial number label on the product and the product packaging.



Item	Description
1	Product code
2	Product period and sequential number
3	Revision number
4	RoHS status

#### **Spare Parts**

The following spare parts for the Industrial Panel PC are available.

Product name	Specifications	Model
Battery	One battery is supplied with the Industrial Panel PC. The battery supplies power to the real-time clock.  The battery is located inside the Industrial Panel PC.  Service life: 5 years at 25°C	CJ1W-BAT01 *
Fan Unit	The Fan Unit is available for the Industrial Panel PC that has active cooling. Service life: 70,000 hours of continuous operation at 40°C with 15% to 65% relative humidity. Shelf life: 6 months  This is the storage limitation with no power supplied.	NY000-AF00
Accessory Kit	Replacement kit containing all accesories supplied with Industrial Panel PC.  Power connector  I/O connector  Drive bracket for drive installation  4 mounting screws for drive installation  PCIe Card support for PCIe Card installation  PCIe Card clip for PCIe Card installation	NY000-AK00
	Power connectors (10 pcs) for Industrial Box PC and Industrial Panel PC	NY000-AK01

<sup>\*</sup> Only for models with replaceable battery.

#### **Installed Support Software**

Item	Specifications
Industrial PC Support Utility	The Industrial PC Support Utility is a software utility to assist in diagnosing and resolving problems of the Industrial Panel PC.  It is pre-installed on the Industrial Box PC and the Industrial Panel PC.
Industrial PC Tray Utility	The Industrial PC Tray Utility is a software utility that provides information about the current state of the Industrial PC, its related devices, and associated software.  It is pre-installed on the Industrial Box PC and the Industrial Panel PC.
Industrial PC System API	The Industrial PC System API allows programmers to create programs that can retrieve information or set an indicator status of the Industrial Panel PC.  The API makes use of the included IPC System Service to manage the hardware.  It is pre-installed on the Industrial Box PC and the Industrial Panel PC.
Industrial Monitor Utility	The Industrial Monitor Utility provides a user interface to control settings and display details of connected Industrial Monitors.  It is pre-installed on the Industrial Box PC and the Industrial Panel PC.

Item	Specifications
Industrial Monitor Brightness Utility	The Industrial Monitor Brightness Utility is a small software utility that allows you to control the brightness of the screen backlight of all connected Industrial Monitors.  It is pre-installed on the Industrial Box PC and the Industrial Panel PC.
Industrial Monitor API	The Industrial Monitor API allows programmers to create applications that can control the hardware features and retrieve information from connected Industrial Monitors.  It is pre-installed on the Industrial Box PC and the Industrial Panel PC.
Industrial PC Rescue Disk Creator	The Industrial PC Rescue Disk Creator creates a USB Rescue Disk which can be used to back-up and restore the Omron IPC Operating System. It is pre-installed on the Industrial Box PC and the Industrial Panel PC.

#### **Soft-NA**

Product name	Specifications	Number of licenses	Media	Model
	The Soft-NA is software that displays information on FA	_ (Media only)	DVD	NA-RTSM
Soft-NA	manufacturing sites while providing safety, reliability, and maintainability as an industrial display on which	1 license		NA-RTLD01
	operations can be perfoemed as necessary.	3 licenses	USB dongle	NA-RTLD03
		10 licenses		NA-RTLD10

#### **System Requirements**

Item		Requirement			
OS		Windows 10 Pro Version 1903 or later 64 bit	Windows 11 Pro Version 24H2 or later		
Processor		Intel Atom® x5-E3940 equivalent or higher processor <b>*</b> 1	Intel Celeron® N4000 equivalent or higher processor *1		
RAM 4 GB or more					
Free space in the hard drive nece	essary for installation	1 GB or more			
Optical disk drive		DVD-ROM drive *2			
Communication next	USB	USB2.0 Type-A x 2 *3			
Communication port	LAN	Ethernet x 2 *3			

\*1. ARM-based processors are not supported.

\*2.It is required when installing using NA-RTSM.

\*3.Since one port is for project transfer, it is not required unless the corresponding path is used.

Note: Refer to NA-series catalog (Cat. No. V413) for the system configuration of Soft-NA.

## **General Specifications**

### **Performance Specifications**

	Iter	m		NYP65- □1□□□	NYP13-	NYP37- □0□□□	NYP55- □0□□□	NYP65- □0□□□	NYP13- □0□□□	NYP3A- □0□□□	
		CPU type		Intel® Core™ i5-1145GRE	Intel® Core™ i3-1115GRE	Intel® Core™ i7-1185GRE	Intel® Core™ i5-1145GRE	Intel® Core™ i5-1145GRE	Intel® Core™ i3-1115GRE	Intel Atom® x6425RE	
		Cores / Threads		4/8	2/4	4/8	4/8	4/8	2/4	4 / 4	
		CPU base	frequency	1.5 GHz	2.2 GHz	1.8 GHz	2.6 GHz	1.5 GHz	2.2 GHz	1.9 GHz	
	СРИ	Maximum		4.1 GHz	3.9 GHz	4.4 GHz	4.1 GHz	4.1 GHz	3.9 GHz	-	
		Cache		8 MB	6 MB	12 MB	8 MB	8 MB	6 MB	1.5 MB	
		Cooling d	etails	Passive coolin	g (fanless)	Active cooling	(fan)	Passive coolin	ng (fanless)	1	
		Intel CPU	category	Industrial (100	% operation mi	nimal 10yr)		1			
		Memory s	size *1	8, 16, 32, 64	BB					4, 8, 16, 32 GB	
		Memory ty	уре	DDR4						1	
Main system	Memory	Package I Format	Memory	SO-DIMM							
.,		Serial Presence	Speed grade	3200 MT/s							
		Detect (SPD)	CAS latency	CL17							
	Trusted plat	Trusted platform module (TPM)									
	Graphics controller			Intel® Iris® Xe Graphics. Up to four independent screens.	Intel® UHD Graphics. Up to four independent screens.	Intel® Iris® Xe Graphics. Up to four independent screens.	Intel® Iris® Xe Graphics. Up to four independent screens.	Intel® Iris® Xe Graphics. Up to four independent screens.	Intel® UHD Graphics. Up to four independent screens.	Intel® UHD Graphics. Up to four independent screens.	
				Intel® Iris® Xe Graphics (80 EU)	Intel® UHD Graphics (48 EU)	Intel® Iris® Xe Graphics (96 EU)	Intel® Iris® Xe Graphics (80 EU)	Intel® Iris® Xe Graphics (80 EU)	Intel® UHD Graphics (48 EU)	Intel® UHD Graphics (32 EU)	
	Watchdog			Yes							
Operating system	Windows OS	6		Windows 10 ld	oT Enterprise 20	021 LTSC - 64 b	pit				
		Hard Disk Drive *2		-							
		Solid	SLC type			-					
Storage	Drives *1	State	MLC type			_ 					
devices		Drive	3DTLC type	128 GB, 256 GB, 512 GB, 1 TB 128 GB, 256 GB, 512 GB							
	Drive bays (	-		2 CFast slot							
	Hardware-R		t	N/A							
	Power conn			24 VDC							
	I/O connector			2 inputs and 1 output							
	USB2.0	Number of ports		-							
	Type-A	Maximum		-							
			cable length	_							
	USB3.0	Number o Maximum	•	900 mA							
	Type-A		cable length								
		Number o		3							
Connectors			•	10BASE-T, 100BASE-TX, 1000BASE-T or 2500BASE-T							
	Ethernet connectors	Physical layer  Maximum transmission distance between Ethernet switch and node		100 m							
		Video inte	erface	-							
	DVI-I connector	Resolutio	n				-				
	Johnston	Maximum	cable length				-				
	DisplayPort	Resolutio	n	Up to 4,096 x	2,304 at 60 Hz						
	++	Maximum	cable length	3 m	<del></del>	<del></del>	<del></del>	<del></del>	<del></del>	<del></del>	

	Iten	n	NYP65- □1□□□	NYP13- □1□□□	NYP37- □0□□□	NYP55- □0□□□	NYP65- □0□□□	NYP13- □0□□□	NYP3A- □0□□□		
	RS-232C		Standard SUBD9 connector (Non-Isolated)								
		Video interface				-					
	DVI-D	Resolution				-					
		Maximum cable length				-					
(Select Offe		Video interface	Digital only								
		Resolution	1,280 x 800 p	ixels at 60 Hz							
	NY Monitor	Connector type	RJ45	RJ45							
	Link	Cable shielding, type and max. length	S/FTP, Cat.6	A, 100m							
		USB data throughput	280 Mbps ma	IX.							
	GigE LAN	Physical layer	10BASE-T, 10	00BASE-TX or 1	000BASE-T						
	DisplayPort	Resolution	Up to 4,096 x 2,304 at 60 Hz								
	++	Maximum cable length	3 m								
	Configuratio	n	X4 (4 lanes) ι	lanes) up to Gen 3 N/A							
PCIe Card Slot	Card height		Standard heiginches (106.7	ght cards, 4.20 mm) <b>*</b> 4	.20 <sub>N/A</sub>						
Olot	Card length		Half length ca (167.65 mm)	Half length cards, 6.6 inches (167.65 mm) N/A							
D. #	Model		CJ1W-BAT01								
Battery	Service life	Service life		5 years at 25°C							
Fan unit	Model		-								
ran unit	Service life					-					
LED			PWR, ERR, H	IDD, RUN							

<sup>\*1.</sup> Not all combinations are possible or standard available. Please contact your Omron representative to dicuss the possibilities.
\*2. Orders for HDD models will be accepted until the end of December 2025.
\*3. Depending on the model one or two drives are supported.
\*4. Low profile cards, 2.536 inches (64.4 mm) are not supported.

	Iten	n		NYP35-□1□□□	NYP2C-□1□□□	NYP27-□0□□□	NYP35-□0□□□	NYP2C-□0□□□	NYP2A-□0□□□		
	1011			Intel® Core™	Intel® Celeron®	Intel® Core™	Intel® Core™	Intel® Celeron®	Intell <sup>®</sup> Atoml <sup>®</sup>		
		CPU type		i5-7300U	3965U	i7-7820EQ	i5-7300U	3965U	x5-E3940		
		Cores / Th		2/4	2/2	4 / 8	2/4	2/2	4 / 4		
			frequency	2.6 GHz	2.2 GHz	3.0 GHz	2.6 GHz	2.2 GHz	1.6 GHz		
	CPU	Maximum frequency		3.5 GHz	-	3.7 GHz	3.5 GHz	-	1.8 GHz		
		Cache		3 MB 2 MB		8 MB	3 MB	2 MB	2 MB		
Main		Cooling d	etails	Passive cooling (	(fanless)	Requires active cooling (fan)	Passive cooling	(fanless)			
system		Intel CPU	category	Industrial (100%	operation minimal	10yr)		T			
		Memory s	ize *1	4 or 8 GB	4 or 8 GB	8, 16 or 32 GB	8 or 16 GB	4 or 8 GB	2, 4 or 8 GB DDR3L		
	Memory	Memory ty	ype	DDR4 (non ECC	DDR4 (non ECC)						
	Trusted platf	form modul	le (TPM)	Available							
				Intel® HD Graphi	cs. Up to two inde	pendent screens.					
	Graphics controller			Intel <sup>®</sup> HD Graphics 620	Intel® HD Graphics 610	Intel® HD Graphics 630	Intel® HD Graphics 620	Intel® HD Graphics 610	Intel® HD Graphics 500		
	Watchdog			Yes					! <u>-</u>		
Operating system	Windows OS			Windows 10 IoT LTSB - 64 bit Windows 10 IoT LTSC - 64 bit Windows 10 IoT LTSC - 64 bit	Enterprise 2019	Windows 10 IoT Enterprise 2019 LTSC - 64 bit Windows 10 IoT Enterprise 2021 LTSC - 64 bit	Windows 10 IoT Enterprise 2016 LTSB - 64 bit Windows 10 IoT Enterprise 2019 LTSC - 64 bit Windows 10 IoT Enterprise 2021 LTSC - 64 bit		Windows 10 IoT Enterprise 2019 LTSC - 64 bit Windows 10 IoT Enterprise 2021 LTSC - 64 bit		
		Hard Disk Drive *2		• 320 GB		N/A					
	Drives *1	Solid SLC type		• 64 GB		N/A					
Storage devices	Dilves 41	State	MLC type	• 128 GB		• 64 GB, 128 GI	B, 256 GB				
		Drive	3DTLC type	• 128 GB, 256G	B, 512 GB, 1 TB	• 128 GB, 256 C	GB .				
	Drive bays (HDD/SSD) *3			2	2	CFast slot	CFast slot	CFast slot	CFast slot		
	Power connector			24 VDC							
	I/O connector			. `	ON/OFF Input and	UPS Mode Input)	and 1 output (Pov	ver Status Output)			
	USB2.0 Number of ports		2 500 mA								
	Type-A	Maximum		5 m							
		Maximum cable length		2							
	USB3.0	USB3.0 Number of ports Maximum current		900 mA							
	Type-A		cable length	3 m							
Connectors	Ethornot	Number o		3							
	Ethernet connectors	Physical I		10BASE-T, 100BASE-TX or 1000BASE-T							
		Video inte	-	Digital only							
	DVI-I	Resolutio	n	Up to 1,920 x 1,200 pixels at 60 Hz							
	connector	Maximum DVI cable		Dependent upon connected monitor type and resolution							
	DisplayPort	Resolutio	n	N/A							
	++	Maximum	cable length	N/A							
	RS-232C			Standard DSUB9 (Non-Isolated)	connector	N/A					
		Video inte	erface	Digital only		N/A					
	DVI-D	Resolutio	n	Up to 1,920 x 1,2	00 pixels at 60 Hz	N/A					
	2112	Maximum DVI cable		Dependent upon monitor type and		N/A					
Optional connector		Video inte		Digital only		1					
(select one	NV Monitor	Connecto	r type	RJ45							
per system)	NY Monitor Link	Cable shid	elding, type length	S/FTP, Cat.6A, 1	00 m						
			throughput	280 Mbps max.							
	GigE LAN	Physical I		N/A							
	DisplayPort	Resolutio	n	N/A							
	++	Maximum	cable length	N/A							
				1							

	Item	NYP35-□1□□□	NYP2C-🗆1	NYP27-□0□□□	NYP35-□0□□□	NYP2C-□0□□□	NYP2A-□0□□□	
	Configuration	X2 (2 lanes) up to	Gen 3	N/A				
PCle Card Slot	Card height	Standard height of 4.20 inches (106.		N/A				
	Card length	Half length cards 6.6 inches (167.6		N/A				
Dettem	Model	Non replaceable	battery	CJ1W-BAT01	Non replaceable battery			
Battery	Service life	10 years at 40°C <b>*</b> 5		5 years at 25°C	10 years at 40°C <b>*</b> 5			
	Model	No fan unit		NY000-AF00	000-AF00 No fan unit			
Fan unit	Service life	-		70,000 hours of continuous operation at 40°C with 15% to 65% relative humidity				
LED	LED		, RUN					

- \*1. Not all combinations are possible or standard available. Please contact your Omron representative to discuss the possibilities.
- \*2. Orders for HDD models will be accepted until the end of December 2025.
- **\*3.** Depending on the model one or two drives are supported.
- \*4. Low profile cards, 2.536 inches (64.4 mm) are not supported.
- \*5. Battery service life highly depend on circumtance and is in normal operation 20yr longer

#### **Display Specifications**

				Specifications				
	'	tem	12.1 Inch models	15.4 Inch models	18.5 Inch models			
		Display device	TFT LCD					
		Screen size	12.1 inches	15.4 inches	18.5 inches			
		Surface treatment	Anti glare treatment					
		Surface hardness	Mohs scale: 5 - 6					
Display pane		Resolution	1,280 × 800 pixels at 60 Hz (h	1,280 × 800 pixels at 60 Hz (horizontal × vertical)				
	Display panel	Colors	16,770,000 colors					
	*1	Effective display area	261 × 163 mm (horizontal ´vertical)	331 × 207 mm (horizontal × vertical)	409 × 230 mm (horizontal × vertical)			
Display		View angles	Left: 60°, Right: 60°, Top: 60°	Left: 60°, Right: 60°, Top: 60°, Bottom: 60°				
,		Typical LCD Brightness (initial)	1,500 cd/m <sup>2</sup>	400 cd/m <sup>2</sup>	500 cd/m <sup>2</sup>			
		Life	50,000 hours min. *2	50,000 hours min. *2				
		Brightness adjustment	200 levels *3					
		Technology	Projected capacitive					
		Touch resolution	Touch accuracy 1.5% (4-5 mm	n)				
	T	Multi touch	Up to 5 simultaneous touches					
	Touch	Features	Water detection *4, hand pair	n rejection <b>≭</b> 5, gloves <b>≭</b> 6				
		Life	50,000,000 operations min.					
		EMC	Correct touchscreen operation	n is possible within allowable EM	C immunity conditions			

- \*1. There may be some defective pixels in the display. This is not a fault as long as the numbers of defective light and dark pixels fall within the following standard range: light and dark pixels 10 or less. (There must not be 3 consecutive light/dark pixels.)
- \*2. This is the estimated time before brightness is reduced by half at room temperature and humidity.

The life expectancy is drastically shortened if used at high temperatures.

- \*3. If the brightness is set to very dark, it causes flickering or the screen will be too dark to use.
- **\*4.** If water is detected the touch functionality will not be available.
- **\*5.** If a palm is detected that specific area is ignored.
- \*6. The touchscreen can be operated when wearing gloves. Check correct usage of the gloves before using them.

### **Electrical Specifications**

1		NYP65- □1□□□	NYP13- □1□□□	NYP37- □0□□□	NYP55- □0□□□	NYP65- □0□□□	NYP13- □0□□□	NYP3A- □0□□□			
J type	9	Intel® Core™ i5-1145GRE	Intel® Core™ i3-1115GRE	Intel® Core™ i7-1185GRE	Intel® Core™ i5-1145GRE	Intel® Core™ i5-1145GRE	Intel® Core™ i3-1115GRE	Intel® Atom®			
ed po	wer supply voltage	24 VDC, non-is	1		10 11100112	10 11100112	10 11100112	7.0 . 20 2			
	e power supply voltage range	20.4 to 28.8 VDC									
	ng method	Ground to less than 100 $\Omega$									
sh cı	urrent	At 24 VDC: 12 A / 6 ms max. for cold start at room temperature									
	age category	JIS B3502 and IEC 61131-2: Category II									
imn	nunity level	IEC 61131-2: Zone B									
ассі	uracy	At ambient tem	perature of 55°C: perature of 25°C: perature of 0°C:	-1.5 to +1.5 min	error per month						
er bu	utton life	100,000 operations									
ery li	ife	5 years at 25°C	(for battery CJ1	W-BAT01)							
life		_	-	8 years of continuous operation at 40°C	8 years of continuous operation at 40°C	_	_	-			
er co	onsumption *1				_						
	ximum power consumption cluding drives and expansions	100 W	79 W	122 W 117 W 131 W *2	107 W 102 W 116 W *2	98 W 93 W 107 W <b>*</b> 2	77 W 72 W 86 W <b>*</b> 2	60 W 55 W 69 W <b>*</b> 2			
	ximum power consumption cluding drives and expansions	73 W	52 W	102 W 97 W 111 W *2	87 W 82 W 96 W *2	78 W 73 W 87 W *2	57 W 52 W 66 W *2	40 W 35 W 49 W *2			
Dri	ves			1	-	1	1 2 2 2 2	1			
	HDD 320 GB	2 W				_					
	HDD 500 GB	2 W –									
	HDD 1 TB	2 W				_					
	SSD SLC 32 GB				-						
	SSD SLC 64 GB				-						
	SSD MLC 128 GB				-						
	SSD MLC 500 GB				-						
	SSD 3DTLC 128 GB	1 W		-							
	SSD 3DTLC 256 GB	1 W		-							
	SSD 3DTLC 512 GB	2 W		-							
	SSD 3DTLC 1 TB	2 W		_							
	CFast MLC 64 GB			•	-						
	CFast MLC 128 GB				-						
	CFast MLC 256 GB				-						
	CFast 3DTLC 128 GB		_	1 W							
	CFast 3DTLC 256 GB		_	1 W							
	CFast 3DTLC 512 GB		_	2 W							
Ex	pansions			•	-						
	USB	18 W max. (4 x	900 mA at 5 V)								
	PCIe	5 W max.				_					

Note: Refer to the Industrial Panel PC User's Manual (W555) for details.

To guarantee S8BA UPS operation in combination with our IPC, the specified combination of UPS and power-supply must be used.

ltem		NYP65- □1□□□	NYP13-	NYP37- □0□□□	NYP55- □0□□□	NYP65- □0□□□	NYP13- □0□□□	NYP3A- □0□□□
Minimum power	Power supply	120 W						_
requirements	UPS	120 W						

<sup>\*1.</sup> The total power consumption is the sum of the power consumption of all items that are installed in your Industrial Box PC.

\*2. The upper number is for the 12.1 inch models, the middle number is for the 15.4 inch models, and the lower number is for the 18.5 inch models.

ltem		NYP35-□1□□□	NYP2C-□1□□□	NYP27-□0□□□	NYP35-□0□□□	NYP2C-□0□□□	NYP2A-□0□□□				
CPU	type	Intel® Core™ i5-7300U	Intel® Celeron® 3965U	Intel® Core™ i7-7820EQ	Intel® Core™ i5-7300U	Intel® Celeron® 3965U	Intel® Atom® x5-E3940				
Rate	d power supply voltage	24 VDC, non-isola	ted		1	-	-				
Allo	wable power supply voltage range	20.4 to 28.8 VDC									
Grou	unding method	Ground to less tha	n 100 Ω								
nrus	sh current	At 24 VDC: 12 A /	6 ms max. for cold s	start at room tempera	ature						
Ove	rvoltage category	Meets IEC 61010-2-201: Category II									
EMC	immunity level	IEC 61131-2: Zone B									
RTC	accuracy	At ambient temper	ature of 25°C: -1.5 t	o +0.5 min error per o +1.5 min error per 1 min error per mon	month						
ow	er button life	100,000 operation	100,000 operations								
Batt	ery life	10 years at 40°C		5 years at 25°C (for battery CJ1W-BAT01)	10 years at 40°C						
⁼an	life	-	-	8 years of continuous operation at 40°C	-	-	-				
,ow	er consumption *1				_						
	Maximum power consumption including drives and expansions	84 W	66 W	116 W 140 W <b>*</b> 2	76 W 99 W <b>*</b> 2	58 W 80 W <b>*</b> 2	57 W 79 W <b>*</b> 2				
	Maximum power consumption excluding drives and expansions	61 W	43 W	101 W 125 W *2	61 W 84 W <b>*</b> 2	43 W 65 W <b>*</b> 2	42 W 64 W <b>*</b> 2				
	Drives	_									
	HDD 320 GB	2 W				_					
	HDD 500 GB	2 W				_					
	HDD 1 TB	2 W		-							
	SSD SLC 32 GB	2 W		-							
	SSD SLC 64 GB	2 W		-							
	SSD MLC 128 GB	2 W		_							
	SSD MLC 500 GB				_						
	SSD 3DTLC 128 GB	1 W				_					
	SSD 3DTLC 256 GB	1 W				_					
	SSD 3DTLC 512 GB	2 W		-							
	SSD 3DTLC 1 TB	2 W				_					
	CFast MLC 64 GB		_	1 W							
	CFast MLC 128 GB		_	1 W							
	CFast MLC 256 GB		_	1 W							
	CFast 3DTLC 128 GB		_	1 W							
	CFast 3DTLC 256 GB		_	2 W							
	CFast 3DTLC 512 GB	- 2 W									
	Expansions				_						
	USB	14 W max. ((2 x 50	00 mA at 5 V) + (2 x	900 mA at 5 V))							
	PCIe	5 W max.	5 W max.			_					

Note: Refer to the *Industrial Panel PC User's Manual* (W555) for detail.

\*1. The total power consumption is the sum of the power consumption of all items that are installed in your Industrial Box PC.

\*2. The upper number is for the 12.1 and 15.4 inch models, and the lower number is for the 18.5 inch models.

To guarantee S8BA UPS operation in combination with our IPC, the specified combination of UPS and power-supply must be used

Ite	Item		NYP35 / NYP2C / NYP2A		
Minimum power	Power supply	240 W	120 W		
requirements	UPS	240 W	120 W		

#### **Components and functions**

The intent behind our IPC platform is to empower engineers to become unstoppable in developing machines and factories that are better, faster and safer by giving them the freedom and flexibility to explore the opportunities provided by modern IT. In line with Omron's traditional quality standards, the Industrial Panel PC is designed to meet the demands of industrial users for maximum robustness and reliability.

#### **Powerful CPU options**

Three powerful CPU options provide high performance for various applications.

#### Fanless cooling for multiple CPU types

The Industrial Panel PC has passive cooling for multiple CPU types which means no moving parts and less maintenance effort.

### Easy access to storage devices and the PCle Express Card

Adding or changing storage devices (HDD, SSD) and the PCIe Express Card is fast and simple.

**LED** indicators



DVI-I video interface \*1

DisplayPort++ \*1

3 1Gbps Ethernet ports

**Built-in IO** 

4 USB ports

Built-in SD Memory Card slot \*1

LCD touchscreen

#### **Multi-touch functionality**

Up to 5 simultaneous touches are supported for complex functions.

\*1. 11th generation CPU: Equipped with DisplayPort++ instead of DVI, but no SD Memory Card slot.

#### **Environmental Specifications**

	Item	Specifications
	Ambient operating temperature *1	0 to 55°C
	Ambient storage temperature *1	-20 to 70°C
	Ambient operating humidity *1	10% to 90% with no condensation
	Ambient storage humidity *1	10% to 90% with no condensation
	Operating atmosphere	No corrosive gases
	Altitude	2,000 m max.
Operation	Noise resistance (during operation)	Conforms to IEC61000-4-4, 2kV (power lines)
environment	Vibration resistance (during operation)	The vibration resistance depends on the storage device(s):  • For a Panel PC with only SSD storage devices: 5 to 8.4 Hz with 3.5 mm single amplitude and 8.4 to 150 Hz with 9.8 m/s² for 10 times each in X, Y and Z directions. Conforms to IEC 60068-2-6.  • For a Panel PC with one or more HDD storage devices the Panel PC must be installed in a vibration free environment. *2
	Shock resistance (during operation)	Conforms to IEC 60068-2-27. 147 m/s², 3 times in each X, Y and Z directions
	Installation method	Mount on panel
	Degree of protection	Front of Monitor: IP65 *3
	Pollution degree	2 or less: Meets IEC 61010-2-201.
Applicable sta	ndards *4	EU Directives: EMC Directive 2014/30/EU (EN 61131-2) and RoHS Directive KC Registration, RCM, cULus

<sup>\*1.</sup> The allowed ambient operating temperature and ambient humidity depend on product type, CPU type, mounting orientation, and storage device type.

- AGV (Automated Guided Vehicles)
- · Rail vehicle
- Stacker crane
- Elevator
- · Tableting machine
- Connector pin assembling machine
- Bending machine

Ensure your Panel PC with HDD does not vibrate. When in doubt use a Panel PC with SSD storage devices.

- **\*3.** The Panel PC may not operate properly in locations subjected to oil splashes for extended periods of time.
- \*4. Refer to the OMRON website (www.ia.omron.com) or contact your OMRON representative for the most recent applicable standards for each model.

**<sup>\*2.</sup>** A Panel PC with one or more HDD storage devices should not be used in applications subject to vibration. Examples of applications subject to vibration:

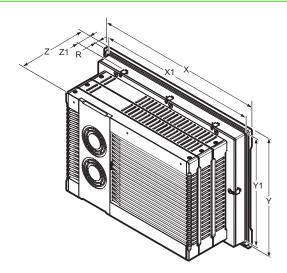
### **Storage Device Specifications**

Item						Specif	ications					
Model	NY000- AS00	NY000- AS01	NY000- AS03	NY000- AS04	NY000- AS05	NY000- AS07	NY000- AS08	NY000- AS09	NY000- AS10	NY000- AS11	NY000- AS12	NY000- AS13
Capacity	32 GB	64 GB	64 GB	128 GB	500 GB	1 TB	256 GB	128 GB	256 GB	512 GB	1 TB	2 TB
Туре	SSD (SLC)		SSD (SLC)	SSD (MLC)	SSD (MLC)	SSD (3DTLC)	SSD (MLC)	SSD (3DTLC)	SSD (3DTLC)	SSD (3DTLC)	SSD (3DTLC)	SSD (3DTLC)
S.M.A.R.T. support	Yes	Yes										
Rotation speed	_	_	_	-	_	_	_	_	_	_	_	_
Interface	Serial ATA	3.1						*				
Sustained standard read speed	Up to 160 MB/s	Up to 160 MB/s	Up to 500 MB/s	Up to 530 MB/s	Up to 415 MB/s	Up to 550 MB/s	Up to 530 MB/s	Up to 550 MB/s	Up to 550 MB/s	Up to 550 MB/s	Up to 550 MB/s	Up to 550 MB/s
Sustained standard write speed	Up to 145 MB/s	Up to 150 MB/s	Up to 370 MB/s	Up to 190 MB/s	Up to 200 MB/s	Up to 340 MB/s	Up to 210 MB/s	Up to 450 MB/s	Up to 485 MB/s	Up to 500 MB/s	Up to 510 MB/s	Up to 510 MB/s
Operating temperature	0 to 70°C		1			1	•	11		•	•	
Operating humidity	10% to 95% (with no co	% ndensation)	10% to 85% (with no condensati on)	10% to 95% (with no co	ndensation)			5% to 90% (with no condensation)				
Storage temperature	-40 to 100°	С	-45 to 90°C	90°C -55 to 95°C				-40 to 85°C	:			
Storage humidity	10% to 95% (with no condensation)							5% to 93% (with no condensation)				
Life	1,500 TB written	3,000 TB written	1900 TB written	208 TB written	154 TB written	1000 TB written	416 TB written	90 TB written	230 TB written	550 TB written	1200 TB written	3000 TB written

Item			Spe	ecifications					
Model	NY000-AT00	NY000-AT01	NY000-AT02	NY000-AT05	NY000-AT06	NY000-AT07			
Capacity	64 GB	128 GB	256 GB	128 GB	256 GB	512 GB			
Гуре	CFast (MLC)	CFast (MLC)	CFast (MLC)	CFast (3DTLC)	CFast (3DTLC)	CFast (3DTLC)			
S.M.A.R.T. support	Yes								
Rotation speed	-	-	-	-	-	-			
nterface	Serial ATA 3.1	•							
Sustained standard read speed	Up to 530 MB/s	Up to 530 MB/s	Up to 530 MB/s	Up to 550 MB/s	Up to 550 MB/s	Up to 550 MB/s			
Sustained standard write speed	Up to 100 MB/s	Up to 190 MB/s	Up to 210 MB/s	Up to 450 MB/s	Up to 485 MB/s	Up to 500 MB/s			
Operating temperature	-40 to 85°C			•		1			
Operating humidity	10% to 95% (with no	condensation)		5% to 90% (with no	condensation)				
Storage temperature	-55 to 95°C			-40 to 85°C	-40 to 85°C				
Storage humidity	10% to 95% (with no	condensation)		5% to 90% (with no	5% to 90% (with no condensation)				
Life	125 TB written	208 TB written	417 TB written	90 TB written	230 TB written	550 TB written			

Note: Orders for NY000-AS02 are no longer accepted, as of November 30, 2018. Orders for NY000-AH00/-AH01/-AH02 will be accepted until the end of December 2025.

### **Dimensions**



		Panel						
	12.1 Inch							
Item	NYP35		NYP35-000000000000000000000000000000000000					
Panel preparation dimensions	Cutout Width X1 = 314 <sup>-0</sup> +1 mm Cutout Height Y1 = 216 <sup>-0</sup> +1 mm							
Panel thickness range *	Panel thickness range Z1 = 1.6 to 6.0	mm						
Dimensions	Width X = 332 mm Height Y = 234 mm Depth Z = 105 mm	Width X = 332 mm Height Y = 234 mm Depth Z = 88 mm	Width X = 332 mm Height Y = 234 mm Depth Z = 73 mm					
Monitor thickness in front of panel	Rim thickness R = 8.0 mm							
Weight	5.6 kg	5.1 kg	4.7 kg					

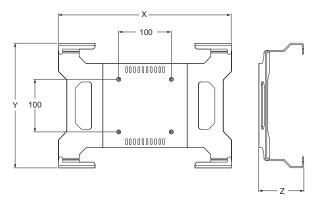
	Panel				
	15.4 Inch				
Item	NYP35-□1□□□ NYP2C-□1□□□ NYP65-□1□□□ NYP13-□1□□□	NYP27-□0□□□ NYP37-□0□□□ NYP55-□0□□□	NYP35-00-0-0 NYP2C-00-0-0 NYP2A-00-0-0 NYP65-00-0-0 NYP13-00-0-0 NYP3A-00-0-0		
Panel preparation dimensions	Cutout Width X1 = 383 <sup>-0+1</sup> mm Cutout Height Y1 = 259 <sup>-0+1</sup> mm				
Panel thickness range *	Panel thickness range Z1 = 1.6 to 6.0 mm				
Dimensions	Width X = 401 mm Height Y = 277 mm Depth Z = 105 mm	Width X = 401 mm Height Y = 277 mm Depth Z = 88 mm	Width X = 401 mm Height Y = 277 mm Depth Z = 73 mm		
Monitor thickness in front of panel	Rim thickness R = 8.0 mm				
Weight	6.6 kg	6.0 kg 5.6 kg			

	Panel			
	18.5 Inch			
Item	NYP27-□0□□□ NYP37-□0□□□ NYP55-□0□□□	NYP3500		
Panel preparation dimensions	Cutout Width X1 = 463 <sup>-0 +1</sup> mm Cutout Height Y1 = 285 <sup>-0 +1</sup> mm			
Panel thickness range *	Panel thickness range Z1 = 1.6 to 6.0 mm			
Dimensions	Width X = 482 mm Width X = 48 Height Y = 304 mm Height Y = 30 Depth Z = 88 mm Depth Z = 73			
Monitor thickness in front of panel	Rim thickness R = 8.0 mm			
Weight	7.0 kg 6.6 kg			

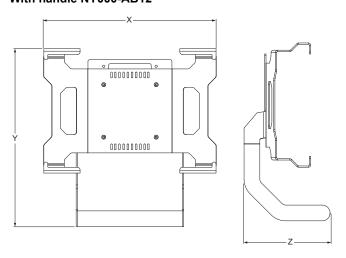
 $<sup>\</sup>ensuremath{\bigstar}$  The minimum panel thickness depends on the panel material.

### **Bracket Specifications**

#### Without handle



#### With handle NY000-AB12



			Without handle		With handle NY000-AB12			
Model	Bracket type	Bracket ID	Bracket width X	Bracket height Y	Bracket depth Z	Bracket width X	Bracket height Y	Bracket depth Z
NYP35-□0□□-12WC NYP2C-□0□□-12WC NYP2A-□0□□-12WC NYP65-□0□□-12WC NYP13-□0□□-12WC NYP13-□0□□-12WC	Vesa mount	NY000-AB06	328 mm	237 mm	86 mm	328 mm	339 mm	164 mm
NYP35-□0□□□-15WC NYP2C-□0□□□-15WC NYP2A-□0□□□-15WC NYP65-□0□□□-15WC NYP13-□0□□-15WC NYP3A-□0□□-15WC	Vesa mount	NY000-AB07	397 mm	280 mm	86 mm	397 mm	381 mm	164 mm
NYP35-□0□□-19WC NYP2C-□0□□-19WC NYP2A-□0□□-19WC NYP65-00□□-19WC NYP13-□0□□-19WC NYP13-□0□□-19WC	Vesa mount	NY000-AB08	478 mm	306 mm	83 mm	478 mm	409 mm	164 mm
NYP35-□1□□□-12WC NYP2C-□1□□□-12WC NYP27-□0□□-12WC NYP37-□0□□-12WC NYP55-□0□□-12WC	Vesa mount	NY000-AB09	328 mm	237 mm	118 mm	328 mm	339 mm	164 mm
NYP35-□1□□□-15WC NYP2C-□1□□□-15WC NYP27-□0□□-15WC NYP65-□1□□-15WC NYP13-□1□□-15WC NYP37-□0□□-15WC NYP37-□0□□-15WC	Vesa mount	NY000-AB10	397 mm	280 mm	118 mm	397 mm	381 mm	164 mm
NYP27-□0□□□-19WC NYP37-□0□□□-19WC NYP55-□0□□□-19WC	Vesa mount	NY000-AB11	478 mm	306 mm	98 mm	478 mm	409 mm	164 mm

### **Recommended Related Products**



## Industrial Box PC NY-series

The Industrial Box PC is designed to meet the specific needs of the industrial environment. Design simplification and future-proof architecture minimize the risk of failure.



### Industrial Monitor NY-series

The Industrial Monitor is of key importance at the interface between operator and system. The Industrial Monitor is efficient, effective and highly visible with an attractive design.



#### UPS S8BA-series

The OMRON S8BA UPS protects the Industrial PC from power failures, voltage variations and instantaneous voltage drops.

### **Related Manuals**

The following manuals are related. Use these manuals for reference.

Manual name	Cat. No.	Model numbers	Application	Description
Industrial Box PC User's Manual	W553	NYB1E	Learning all basic information about the Industrial Box PC. This includes introductory information with features, hardware overview, software overview, specifications, mounting, wiring, connecting, operating and maintaining the Industrial Box PC.	An introduction to the Industrial Box PC is provided along with the following information:  Overview Hardware Software Specifications Installation Operating Procedures Maintenance
Industrial Monitor User's Manual	W554	NYM19W-C1□□□ NYM15W-C10□□ NYM12W-C10□□	Learning all basic information about the Industrial Monitor. This includes introductory information with features, hardware overview, specifications, mounting, wiring, connecting, operating and maintaining the Industrial Monitor.	An introduction to the Industrial Monitor is provided along with the following information:  • Overview  • Hardware  • Software  • Specifications  • Installation  • Operating Procedures  • Maintenance
Industrial Panel PC User's Manual	W555	NYP27	Learning all basic information about the Industrial Panel PC. This includes introductory information with features, hardware overview, software overview, specifications, mounting, wiring, connecting, operating and maintaining the Industrial Panel PC.	An introduction to the Industrial Panel PC is provided along with the following information:  • Overview  • Hardware  • Software  • Specifications  • Installation  • Operating Procedures  • Maintenance
UPS S8BA User's Manual	U702	S8BA	Learning the information that is necessary to use the Uninterruptible Power Supply (UPS) Unit.	An introduction to the UPS is provided along with the following information:  • Overview  • Preparation  • Installation and Connection  • Check and Start Operation  • Maintenance and Inspection  • Shutdown Processing  • I/O Signal Functions  • Troubleshooting
NY-series Operating Systems and Software Utilities Manual	W616	NYB 0 0 NYB 0 1 1 NYB 0 2 NYB 0 3 NYB - 0 5 NYP - 0 0 NYP - 0 1 1 NYP - 0 2 NYP - 0 2 NYP - 0 3 NYP - 0 3 NYP - 0 4 NYP - 0 5	Learning all software related information about the Industrial Box PC. This includes introductory information, installation, operating procedures and maintenance. Mainly software information is provided.	An introduction to the Box PC is provided along with the following information:  Overview Software Specifications Installation Operating Procedures Maintenance

#### Terms and Conditions Agreement

#### Read and understand this catalog.

Please read and understand this catalog before purchasing the products. Please consult your OMRON representative if you have any questions or comments.

#### Warranties.

- (a) Exclusive Warranty. Omron's exclusive warranty is that the Products will be free from defects in materials and workmanship for a period of twelve months from the date of sale by Omron (or such other period expressed in writing by Omron). Omron disclaims all other warranties, express or implied.
- (b) Limitations. OMRON MAKES NO WARRANTY OR REPRESENTATION, EXPRESS OR IMPLIED, ABOUT NON-INFRINGEMENT, MERCHANTABILITY OR FITNESS FOR A PARTICULAR PURPOSE OF THE PRODUCTS. BUYER ACKNOWLEDGES THAT IT ALONE HAS DETERMINED THAT THE

PRODUCTS WILL SUITABLY MEET THE REQUIREMENTS OF THEIR INTENDED USE.

Omron further disclaims all warranties and responsibility of any type for claims or expenses based on infringement by the Products or otherwise of any intellectual property right. (c) Buyer Remedy. Omron's sole obligation hereunder shall be, at Omron's election, to (i) replace (in the form originally shipped with Buyer responsible for labor charges for removal or replacement thereof) the non-complying Product, (ii) repair the non-complying Product, or (iii) repay or credit Buyer an amount equal to the purchase price of the non-complying Product; provided that in no event shall Omron be responsible for warranty, repair, indemnity or any other claims or expenses regarding the Products unless Omron's analysis confirms that the Products were properly handled, stored, installed and maintained and not subject to contamination, abuse, misuse or inappropriate modification. Return of any Products by Buyer must be approved in writing by Omron before shipment. Omron Companies shall not be liable for the suitability or unsuitability or the results from the use of Products in combination with any electrical or electronic components, circuits, system assemblies or any other materials or substances or environments. Any advice, recommendations or information given orally or in writing, are not to be construed as an amendment or addition to the above warranty.

See <a href="http://www.omron.com/global/">http://www.omron.com/global/</a> or contact your Omron representative for published information.

#### Limitation on Liability; Etc.

OMRON COMPANIES SHALL NOT BE LIABLE FOR SPECIAL, INDIRECT, INCIDENTAL, OR CONSEQUENTIAL DAMAGES, LOSS OF PROFITS OR PRODUCTION OR COMMERCIAL LOSS IN ANY WAY CONNECTED WITH THE PRODUCTS, WHETHER SUCH CLAIM IS BASED IN CONTRACT, WARRANTY, NEGLIGENCE OR STRICT LIABILITY.

Further, in no event shall liability of Omron Companies exceed the individual price of the Product on which liability is asserted.

#### Suitability of Use.

Omron Companies shall not be responsible for conformity with any standards, codes or regulations which apply to the combination of the Product in the Buyer's application or use of the Product. At Buyer's request, Omron will provide applicable third party certification documents identifying ratings and limitations of use which apply to the Product. This information by itself is not sufficient for a complete determination of the suitability of the Product in combination with the end product, machine, system, or other application or use. Buyer shall be solely responsible for determining appropriateness of the particular Product with respect to Buyer's application, product or system. Buyer shall take application responsibility in all cases.

NEVER USE THE PRODUCT FOR AN APPLICATION INVOLVING SERIOUS RISK TO LIFE OR PROPERTY OR IN LARGE QUANTITIES WITHOUT ENSURING THAT THE SYSTEM AS A WHOLE HAS BEEN DESIGNED TO ADDRESS THE RISKS, AND THAT THE OMRON PRODUCT(S) IS PROPERLY RATED AND INSTALLED FOR THE INTENDED USE WITHIN THE OVERALL EQUIPMENT OR SYSTEM.

#### Programmable Products.

Omron Companies shall not be responsible for the user's programming of a programmable Product, or any consequence thereof.

#### Performance Data.

Data presented in Omron Company websites, catalogs and other materials is provided as a guide for the user in determining suitability and does not constitute a warranty. It may represent the result of Omron's test conditions, and the user must correlate it to actual application requirements. Actual performance is subject to the Omron's Warranty and Limitations of Liability.

#### Change in Specifications.

Product specifications and accessories may be changed at any time based on improvements and other reasons. It is our practice to change part numbers when published ratings or features are changed, or when significant construction changes are made. However, some specifications of the Product may be changed without any notice. When in doubt, special part numbers may be assigned to fix or establish key specifications for your application. Please consult with your Omron's representative at any time to confirm actual specifications of purchased Product.

Errors and Omissions. Information presented by Omron Companies has been checked and is believed to be accurate; however, no responsibility is assumed for clerical, typographical or proofreading errors or omissions.

2025.3

In the interest of product improvement, specifications are subject to change without notice.